extravehicular activity pod button label decals



ParaGrafix states that our use of the trademarked terms listed below in our product descriptions constitutes fair use and nominative use and is in no way to offer confusion that ParaGrafix and any of the following noted trademark holders are related companies, nor do we state that we are endorsed by these trademark holders. We are an AFTERMARKET company acting in GOOD FAITH in providing high quality products to loyal customers who have already purchased products related to these trademarks. ParaGrafix is actually providing these trademark holders a venue of free advertising and indirectly provide these trademark holders with more sales leads. 2001: A Space Odyssey and all related characters and elements ⊚ & ™ TEC. (s17)

INTRODUCTION

Thank you for purchasing ParaGrafix's button label decals for the EVA Pod kit from Moebius Models®.

Kit part (plastic):

1

Decal:



<u>veranele</u>

In addition to the decals, you will also need sharp scissors or a knife to remove individual pieces from the main sheet.

Please see the enclosed decal instructions for the manufacturer's application recommendations.

Note that these decals can be applied be fore or after the kit supplied decals and are fully compatible with ParaGrafix's EVA Pod photoetch and display screen sets. Photoetch and display screens are sold separately.

Painting

All parts should be masked and painted before applying the decals. Please note that the buttons in the photographs are marked out in the color that they should be painted – we suggest Tamiya clear paints, though feel free to use your favorite. You will need the following colors:

Blue: Tamiya X-23 (bottle), TS-72 (spray)

Yellow: Tamiya X-24 (bottle), PS-42 (spray – note that this paint is intended for polycarbonate car bodies. We make no guarantee that it will work with polystyrene.)

Green: Tamiya X-25 (bottle), TS-20 (spray) Red: Tamiya X-27 (bottle), TS-74 (spray)

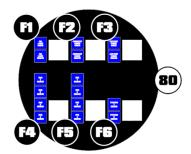
Installation Parts Order

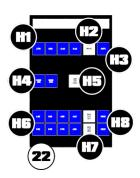
The installation steps are not in any particular order. You can complete them as you see fit to complement your kit construction order.

MISCELLANEOUS PANELS

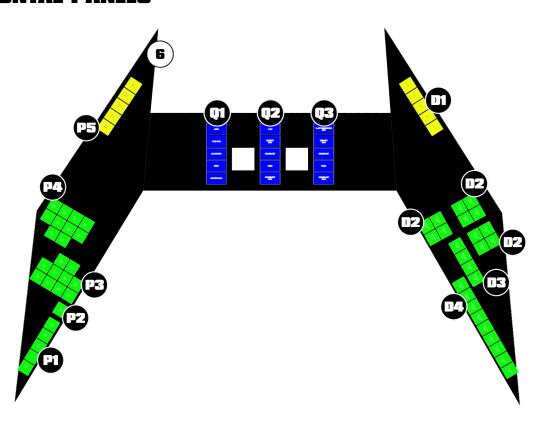


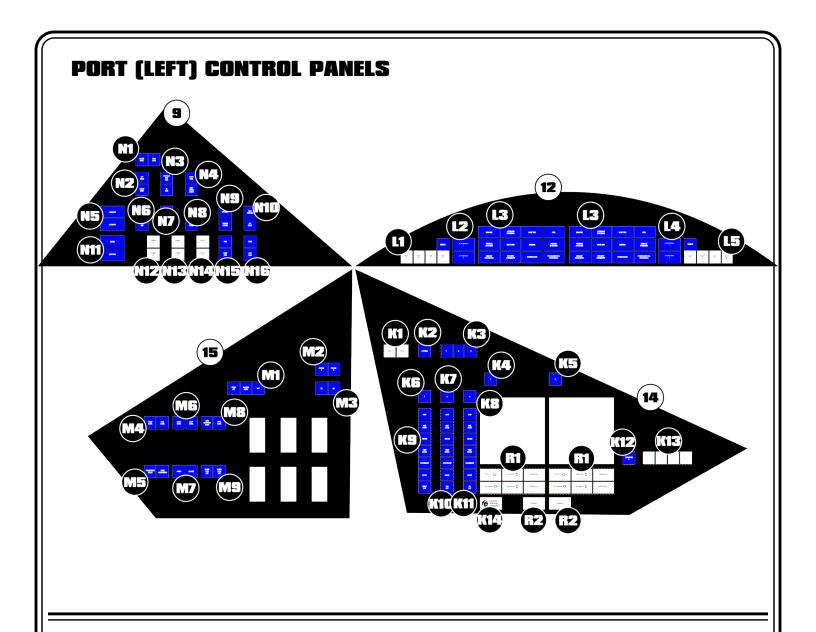


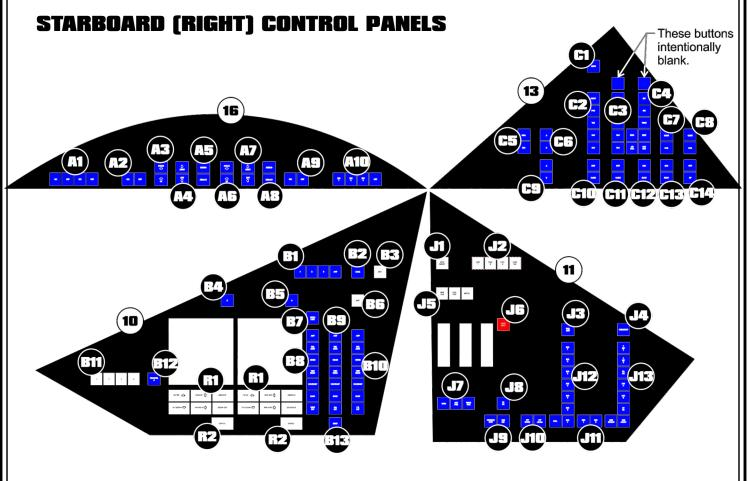




HORIZONTAL PANELS









Attleboro MA 02703 USA +1 508-431-9800 www.ParaGrafix.biz Many thanks to Moebius Models® for providing a preproduction copy of the EVA Pod kit so that we could develop this photoetch set.

Special thanks to Adam Johnson both for his 2001: The Lost Science books, which were a wealth of fantastic references, and for his kindly sharing information not covered in them.

Copyright © 2019 Paul H. Bodensiek. All rights reserved. ParaGrafix™ is a trademark of Paul H. Bodensiek. Moebius® is a registered Trademark of Moebius Models. All Rights Reserved.